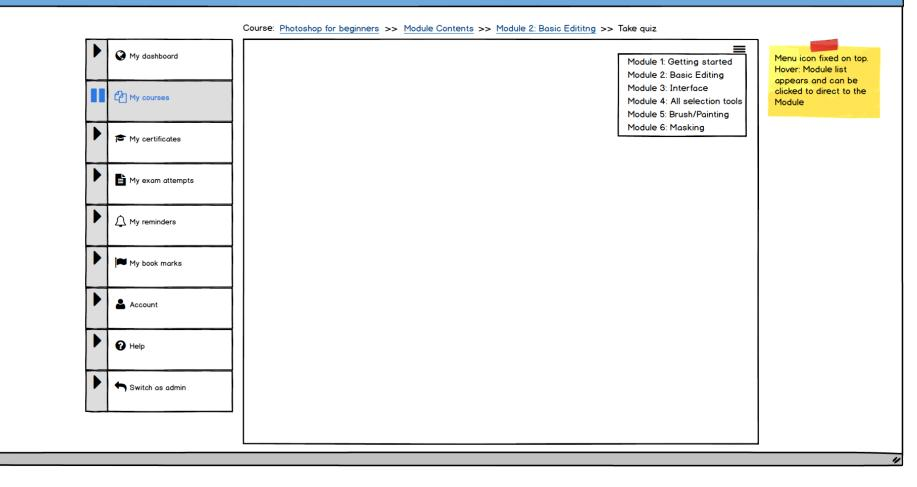
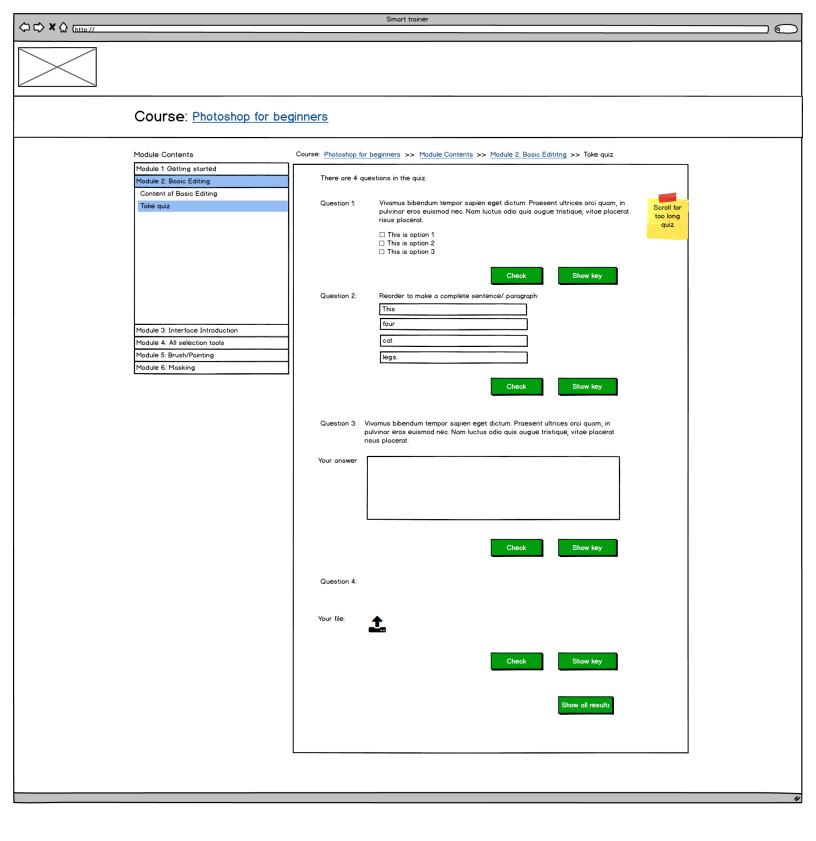
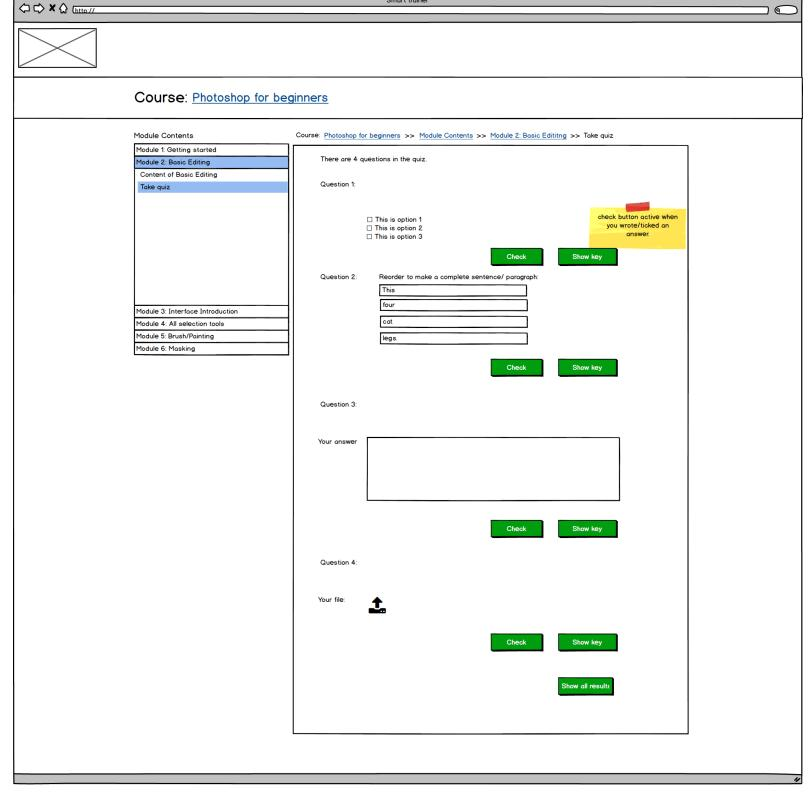
Smart trainer

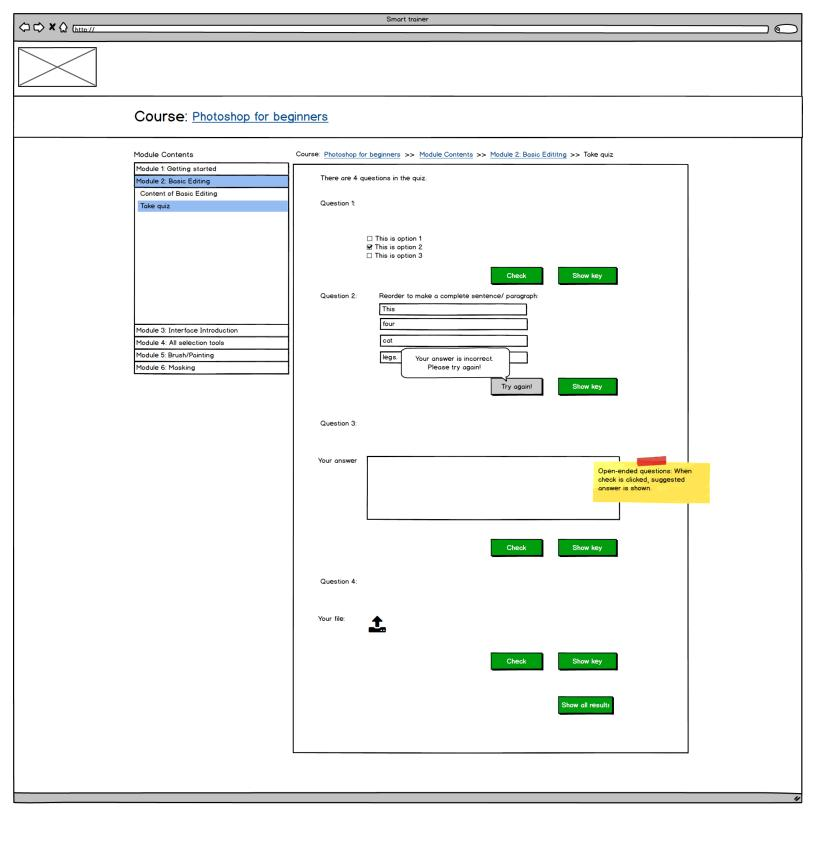
9

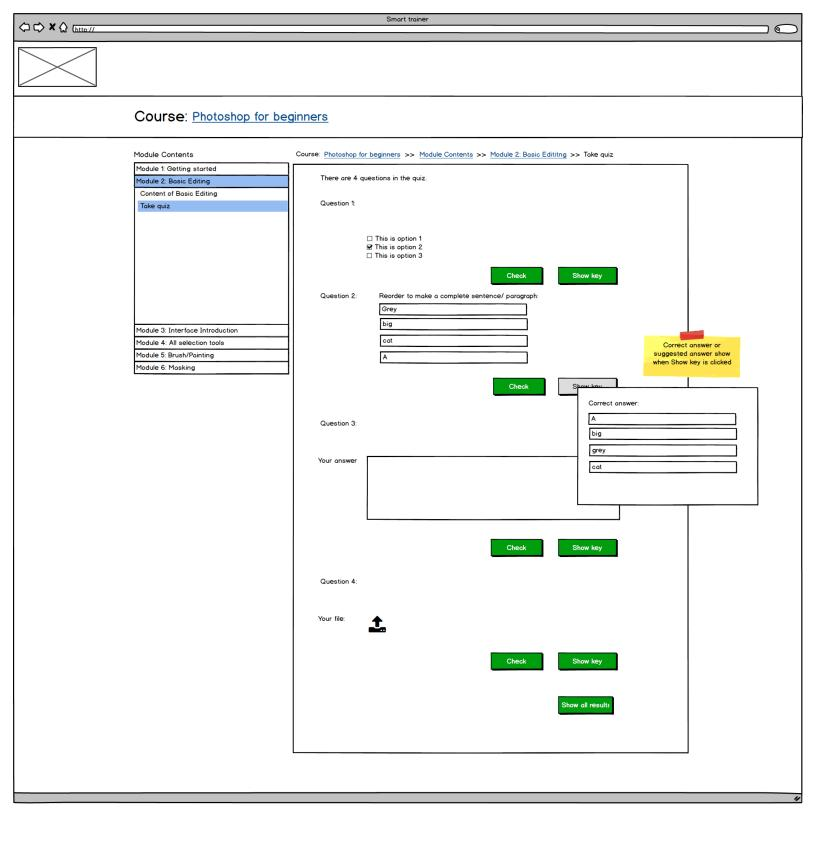
Course: Photoshop for beginners



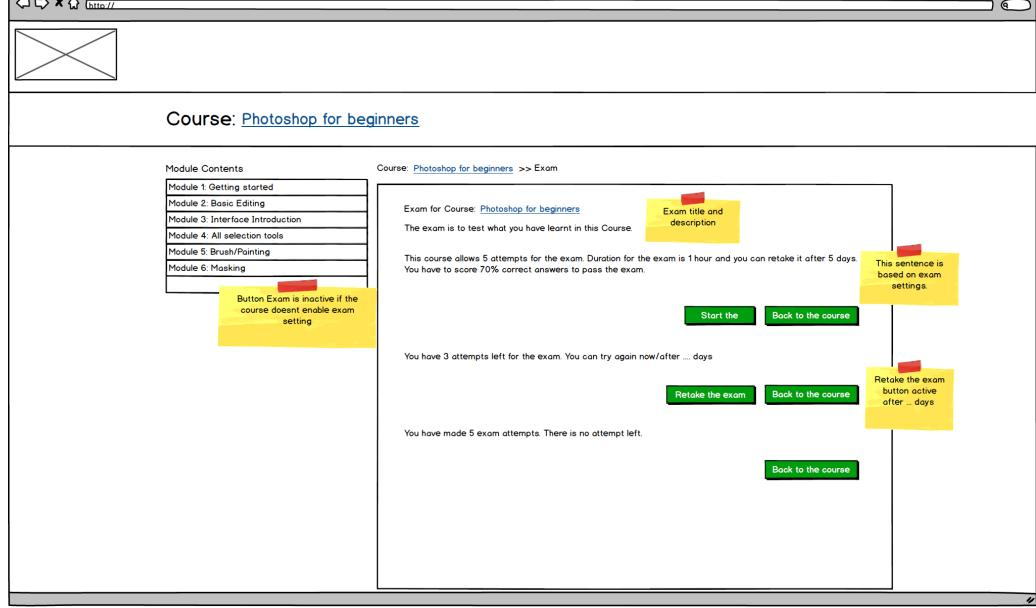








\times		
Course: Photoshop for b	eginners	
Module Contents	Course: Photoshop for beginners >> Module Contents >> Module 2: Basic Edititing >> Take quiz	
Module 1: Getting started Module 2: Basic Editing	You have 1 correct answer(s).	
Content of Basic Editing	Tou have a contect diswer(s).	
Take quiz	Question 1:	
	□ This is option 1 the key is □ This is option 2 too long. □ This is option 3 Correct!.	
	Answer key: Option 2. Question 2: Reorder to make a complete sentence/ paragraph: Cat	
Module 3: Interface Introduction	big	
Module 4: All selection tools Module 5: Brush/Painting	grey	
Module 6: Masking		
	Incorrect! Answer key:	
	Α	
	big	
	grey	
	Cat	
	Question 3:	
	Your answer:	
	Vivamus bibendum tempor sapien eget dictum. Praesent ultrices orci quam, in pulvinar eros euismod nec.	
	Vivamus bibendum tempor sapien eget dictum. Praesent ultrices orci quam, in pulvinar eros euismod nec. Nam luctus	
	odio quis augue tristique, vitae placerat risus placerat. ✓ Suggested answer:	
	Question 4:	
	Your answer: My answer.doc	
	Suggested answer:	
	Cancel Next Module	



Smart trainer

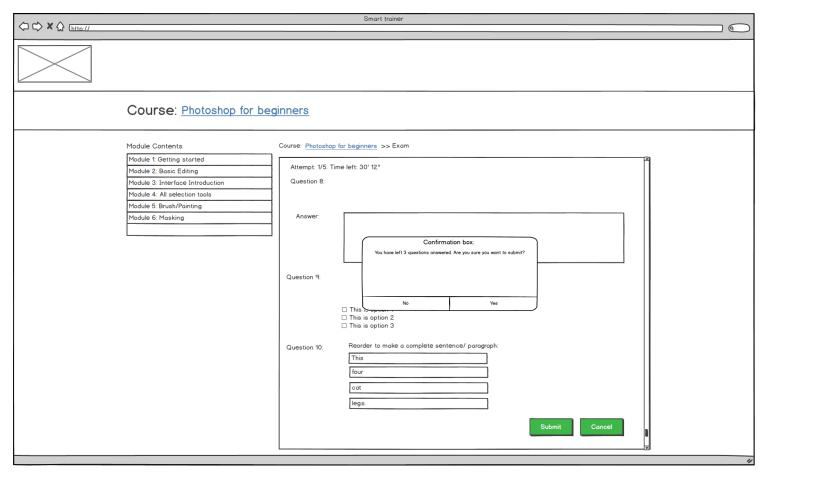
(

Course: Photoshop for begin	nners
Module Contents O Module 1: Getting started Module 2: Basic Editing Module 3: Interface Introduction Module 4: All selection tools Module 4: All selection tools Module 5: Brush/Painting Module 6: Masking Module 6: Masking Time left: Countdown Attempt and Time left anchored on top	Course: Photoshop for beginners >> Exam Attempt: 1/5. Time left: 30' 12" Question 1: Answer:
	This is option 3 Question 3: Reorder to make a complete sentence/ paragraph: This four cat legs.

Smart trainer

Course: Photoshop for beginners

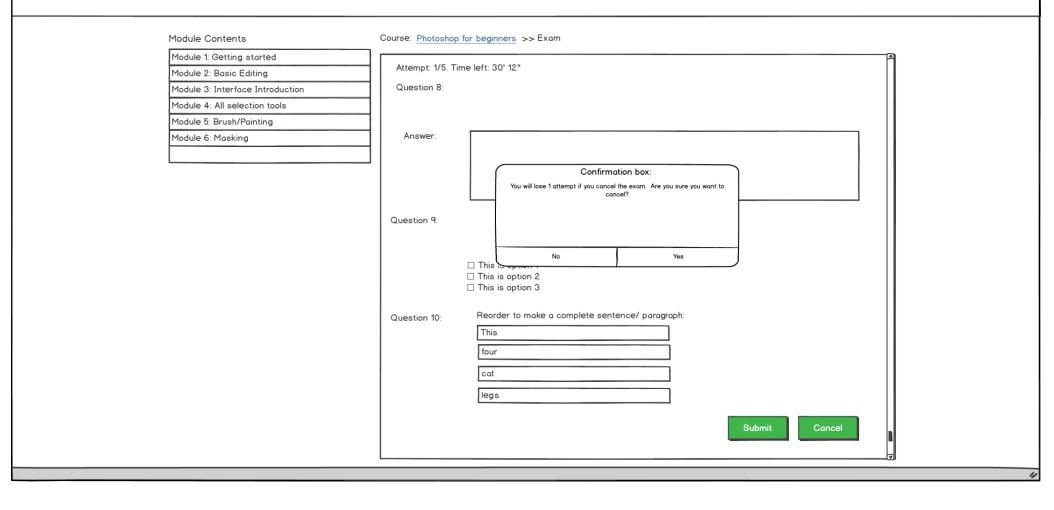
Module Contents	Course: <u>Photoshop for beginners</u> >> Exam	
Module 1: Getting started		A
Module 2: Basic Editing	Attempt: 1/5. Time left: 30' 12"	
Module 3: Interface Introduction	Question 8:	
Module 4: All selection tools		
Module 5: Brush/Painting		
Module 6: Masking	Answer:	ר
Click on Submit button > Confirmation box: You have left 3 question answered. Are you sure you want to submit - Yes- No Click on Cancel button or any buttons outside the exam page> Confirmation box: You will lose 1 attempt if you cancel the exam. Are you sure you want to cancel? Yes/ No Time left: Countdown	Question 9: Description 1 Description 2 Description 3 Question 10: Reorder to make a complete sentence/ paragraph: This four cat legs. Submit	



Click on Submit button > Confirmation box: You have left 3 question answered. Are you sure you want to submit - Yes- No Click on Cancel button or any buttons outside the exam pages Confirmation box: You will lose 1 attempt if you cancel the exam. Are you sure you want to cancel? Yes/ No Time left: Countdown

Smart trainer

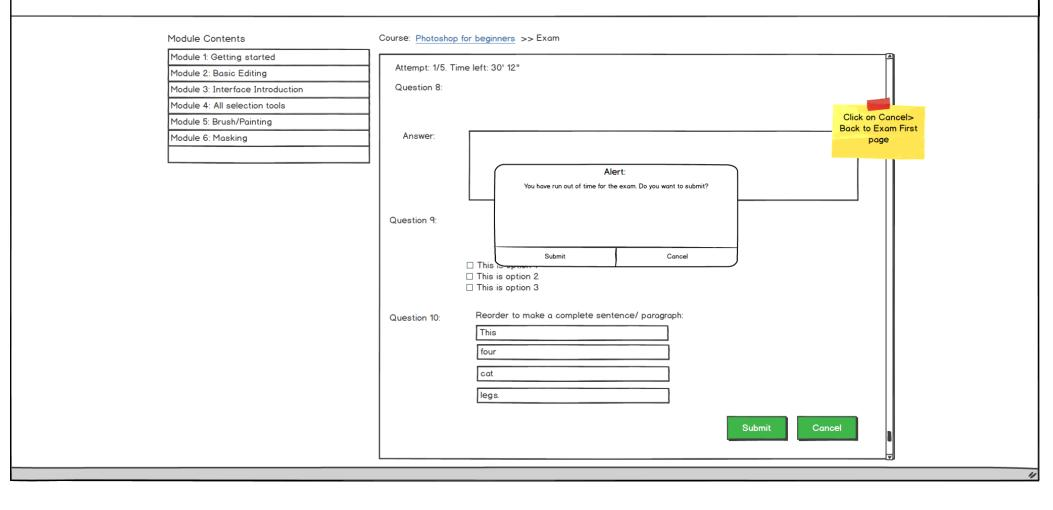
Course: Photoshop for beginners

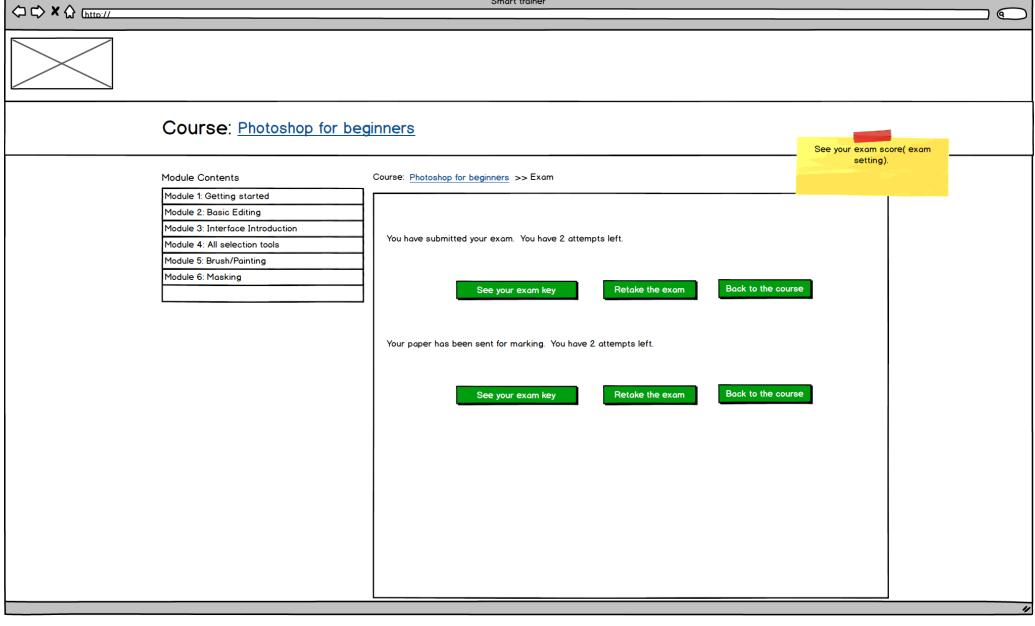


Smart trainer

6

Course: Photoshop for beginners





Smart trainer

√→ ५∕ ▲ ₩ (http://					e
	Course: Photoshop for beg	<u>ginners</u>			
	Module Contents Module 1: Getting started Module 2: Basic Editing Module 3: Interface Introduction Module 4: All selection tools Module 5: Brush/Painting Module 6: Masking		eginners >> Exam have scored 70% and passed the exam! haven't passed the exam! This is option 1 This is option 2 This is option 3 Correct! Answer key: Option 2.	if the exam cant be automatically marked, only show the key without the notification. Cancel >> back to the course	
			Answer: Correct!. Comment:		
		Question 3:	Reorder to make a complete sentence/ paragraph: Cat big grey A Incorrect! Answer key: A big grey Cat		
		Question 4:	This is option 1 This is option 2 This is option 3 Incorrect! Answer key: Option 3	Cancel	